


# THE GABLE

1 Bed | 1 Bath | ±506 sq.ft 446 sq.ft interior | 60 sq.ft balcony

1. Bedroom 2. Kitchen 10'-2" x 12'- 3" 9'-0" x 12'-9"

3. Gather 10'-2" x 11'- 10" 4. Balcony 6'-0" x 10'- 0"



Levels 4 – 34







THE DEVELOPER AND BUILDER RESERVE THE RIGHT TO MAKE MODIFICATIONS AND CHANGES TO THE BUILDING, ANY UNIT, PARKING AREA AND STORAGE AREA DESIGN, SPECIFICATIONS, FEATURES AND FLOOR PLANS IN ORDER TO MAINTAIN THE HIGH STANDARDS OF THIS DEVELOPMENT OR TO COMPLY WITH MUNICIPAL REQUIREMENTS. THE SQUARE FOOTAGE AND ROOM DIMENSIONS ARE BASED ON ARCHITECTURAL DRAWINGS AND MEASUREMENTS. THE LOCATION OF UTILITIES MAY NOT BE ACCURATELY DEPICTED HERE LAYOUTS DEPICT STANDARD FURNISHING SIZES AND ARE INTENDED FOR REFERENCE ONLY, ALL SIZES AND DIMENSIONS ARE APPROXIMATE AND ACTURAL AREA AND DIMENSIONS MAY VARY FROM THE PRELIMINARY PLANS TO THE FINAL SURVEY. ERRORS AND OMISSIONS EXCEPTED. IN THE EVENT OF DISCREPANCY BETWEEN THE MARKETING DOCUMENTS AND THE PURCHASE CONTRACT, THE PURCHASE CONTRACT, WILL PREVAIL.



N




# THE GRETA

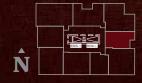
1 Bed | 1 Bath | ±556 sq.ft 513 sq.ft interior | 43 sq.ft balcony

1. Bedroom 2. Kitchen 8'-6" x 16'-7" 8'-6" x 19'- 2"

4. Balcony 8'-0" x 5'- 4" 3. Gather 8'-6" x 12'- 0"



Levels 4 – 31





**√N** 






#### THE ARMSTRONG

2 Bed | 2 Bath | ±706 sq.ft 634 sq.ft interior | 72 sq.ft balcony

1. Retreat 9'-0" x 10'- 0" 2. Balcony 7'-2" x 10'- 0"

3. Gather 10'-8" x 11'- 4" 4. Kitchen 8'-6" x 8'- 11"

5. Bedroom 2 9'-0" x 9'-2"



Levels 4 – 34





REF. 2F

THE DEVELOPER AND BUILDER RESERVE THE RIGHT TO MAKE MODIFICATIONS AND CHANGES TO THE BUILDING, ANY UNIT, PARKING AREA AND STORAGE AREA DESIGN, SPECIFICATIONS, FEATURES AND FLOOR PLANS IN ORDER TO MAINTAIN THE HIGH STANDARDS OF THIS DEVELOPMENT OR TO COMPLY WITH MUNICIPAL REQUIREMENTS. THE SQUARE FOOTAGE AND ROOM DIMENSIONS ARE BASED ON ARCHITECTURAL DRAWINGS AND MEASUREMENTS. THE LOCATION OF UTILITIES MAY NOT BE ACCURATELY DEPICTED HEREIN, FURNITURE LAYOUTS DEPICT STANDARD FURNISHING SIZES AND ARE INTENDED FOR REFERENCE ONLY, ALL SIZES AND DIMENSIONS ARE APPROXIMATE AND ACTUAL AREA AND DIMENSIONS MAY VARY FROM THE PRELIMINARY PLANS TO THE FINAL SURVEY, ERRORS AND OMISSIONS EXCEPTED. IN THE EVENT OF DISCREPANCY BETWEEN THE MARKETING DOCUMENTS AND THE PURCHASE CONTRACT, THE PURCHASE CONTRACT, WILL PREVAIL.



N.




#### THE FAIRBANKS

2 Bed | 2 Bath | ±747 sq.ft 675 sq.ft interior | 72 sq.ft balcony

1. Retreat 9'-0" x 11'-3" 2. Balcony 7'-2" x 10'- 0"

3. Gather 9'-9" x 11'- 4" 4. Bedroom 2 8'-6" x 11'-7"

5. Kitchen 11'-1" x 11'- 6"



Levels 4 – 34









THE DEVELOPER AND BUILDER RESERVE THE RIGHT TO MAKE MODIFICATIONS AND CHANGES TO THE BUILDING, ANY UNIT, PARKING AREA AND STORAGE AREA DESIGN, SPECIFICATIONS, FEATURES AND FLOOR PLANS IN ORDER TO MAINTAIN THE HIGH STANDARDS OF THIS DEVELOPMENT OR TO COMPLY WITH MUNICIPAL REQUIREMENTS. THE SQUARE FOOTAGE AND ROOM DIMENSIONS ARE BASED ON ARCHITECTURAL DRAWINGS AND MEASUREMENTS. THE LOCATION OF UTILITIES MAY NOT BE ACCURATELY DEPICTED HEREIN, FURNITURE LAYOUTS DEPICT STANDARD FURNISHING SIZES AND ARE INTENDED FOR REFERENCE ONLY, ALL SIZES AND DIMENSIONS ARE APPROXIMATE AND ACTUAL AREA AND DIMENSIONS MAY VARY FROM THE PRELIMINARY PLANS TO THE FINAL SURVEY, ERRORS AND OMISSIONS EXCEPTED. IN THE EVENT OF DISCREPANCY BETWEEN THE MARKETING DOCUMENTS AND THE PURCHASE CONTRACT, THE PURCHASE CONTRACT, WILL PREVAIL.



Ņ



# THE WINTON


2 Bed | 2 Bath | ±807 sq.ft 740 sq.ft interior | 67 sq.ft balcony

1. Retreat 9'-1" x 12'- 0" 2. Balcony 9'-8" x 7'- 0"

3. Bedroom 2 8'-7" x 10'-3"

4. Kitchen 7'-8" x 14'-1"

5. Gather 9'-8" x 14'- 1"



Levels 4 – 34











## THE HEMINGWAY


2 Bed | 2 Bath | ±836 sq.ft 752 sq.ft interior | 84 sq.ft balcony

1. Retreat 9'-0" x 11'- 2" 2. Bedroom 2 9'-5" x 11'- 7"

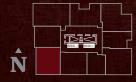
3. Balcony 7'-8" x 10'- 8"

4. Gather 8'-10" x 15'- 1"

5. Kitchen 7'-8" x 11'-5"



Levels 4 – 34










### THE ELLINGTON

2 Bed | 2 Bath | ±894 sq.ft 810 sq.ft interior | 84 sq.ft balcony

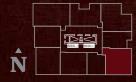
1. Retreat 2. Kitchen 9'-1" x 13'-7" 8'-9" x 10'-3"

3. Gather 9'-0" x 15'- 0" 4. Balcony 7'-8" x 10'-8"

5. Bedroom 2 9'-8" x 11'- 5"



Levels 4 – 34










### THE ASTAIRE

2 Bed | 2 Bath | ±947 sq.ft 847 sq.ft interior | 100 sq.ft balcony

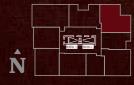
1. Retreat 2. Gather 9'-1" x 10'-5" 10'-1" x 12'- 0"

3. Balcony 10'-0" x 10'- 0" 4. Den 5'-10" x 11'- 3"

5. Bedroom 2 9'-1" x 10'- 11" 6. Kitchen 10'-7" x 12'- 11"



Levels 4 – 31







THE DEVELOPER AND BUILDER RESERVE THE RIGHT TO MAKE MODIFICATIONS AND CHANGES TO THE BUILDING, ANY UNIT, PARKING AREA AND STORAGE AREA DESIGN, SPECIFICATIONS, FEATURES AND FLOOR PLANS IN ORDER TO MAINTAIN THE HIGH STANDARDS OF THIS DEVELOPMENT OR TO COMPLY WITH MUNICIPAL REQUIREMENTS. THE SQUARE FOOTAGE AND ROOM DIMENSIONS ARE BASED ON ARCHITECTURAL DRAWINGS AND MEASUREMENTS. THE LOCATION OF UTILITIES MAY NOT BE ACCURATELY DEPICTED HERE LAYOUTS DEPICT STANDARD FURNISHING SIZES AND ARE INTENDED FOR REFERENCE ONLY, ALL SIZES AND DIMENSIONS ARE APPROXIMATE AND ACTURAL AREA AND DIMENSIONS MAY VARY FROM THE PRELIMINARY PLANS TO THE FINAL SURVEY. ERRORS AND OMISSIONS EXCEPTED. IN THE EVENT OF DISCREPANCY BETWEEN THE MARKETING DOCUMENTS AND THE PURCHASE CONTRACT, THE PURCHASE CONTRACT, WILL PREVAIL.



**√N** 




# THE CARRAWAY

3 Bed | 2 Bath |  $\pm 1,062$  sq.ft 978 sq.ft interior | 84 sq.ft balcony

1. Retreat 11'-9" x 13'-1" 2. Balcony 7'-0" x 12'- 0"

3. Gather 11'-6" x 14'-1" 4. Kitchen 8'-1" x 12'-2"

5. Bedroom 2 10'-6" x 12'- 0" 6. Bedroom 3 9'-3" x 12'- 0"



Levels 4 – 34









# LINCOLI


### THE FITZGERALD

2 Bed | 2 Bath | ±1,459 sq.ft 1,209 sq.ft interior | 250 sq.ft balcony

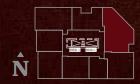
1. Retreat 2. Bedroom 2 11'-2" x 11'- 3" 11'-1" x 14'-7"

3. Balcony 20'-0" x 10'- 0" 4. Kitchen 13'-1" x 16'-8"

5. Gather 18'-5" x 21'- 11" 6. Balcony 2 8'-0" x 5'-4"



Levels 32 – 34





THE DEVELOPER AND BUILDER RESERVE THE RIGHT TO MAKE MODIFICATIONS AND CHANGES TO THE BUILDING, ANY UNIT, PARKING AREA AND STORAGE AREA DESIGN, SPECIFICATIONS, FEATURES AND FLOOR PLANS IN ORDER TO MAINTAIN THE HIGH STANDARDS OF THIS DEVELOPMENT OR TO COMPLY WITH MUNICIPAL REQUIREMENTS. THE SQUARE FOOTAGE AND ROOM DIMENSIONS ARE BASED ON ARCHITECTURAL DRAWINGS AND MEASUREMENTS. THE LOCATION OF UTILITIES MAY NOT BE ACCURATELY DEPICTED HERE LAYOUTS DEPICT STANDARD FURNISHING SIZES AND ARE INTENDED FOR REFERENCE ONLY, ALL SIZES AND DIMENSIONS ARE APPROXIMATE AND ACTURAL AREA AND DIMENSIONS MAY VARY FROM THE PRELIMINARY PLANS TO THE FINAL SURVEY. ERRORS AND OMISSIONS EXCEPTED. IN THE EVENT OF DISCREPANCY BETWEEN THE MARKETING DOCUMENTS AND THE PURCHASE CONTRACT, THE PURCHASE CONTRACT, WILL PREVAIL.



**√N** 

210 SF